# **TP3070**

TP3070 COMBO II Performance with V.90 56K Modems



Literature Number: SNOA816

# AN-1156

# TP3070 COMBO II™ Performance with V.90 56K Modems

National Semiconductor Application Note 1156 Jayson Denning November 1999



### **PURPOSE**

To evaluate the 56K V.90 performance through a trunk card utilizing National Semiconductor's COMBO II codec and to compare this performance to that of an analog line card containing a proprietary codec.

### CONCLUSIONS

- V.90 56K Modems used in this evaluation, connected at a higher data rate through the Trunk Card with the COMBO II codec than through the Analog Line Card with the Proprietary codec.
- The COMBO II-based system achieved a maximum connection rate of 54,666 bps while the system based on the Proprietary codec achieved a maximum of only 50,666 bps.

- The COMBO II-based system performed better on longer loops than the system based on the Proprietary codec.
- Both systems sustained their connection rates, even when transferring large files.

### **TEST ENVIRONMENT**

The test environment in *Figure 1* was set up entirely on National Semiconductor's premises.

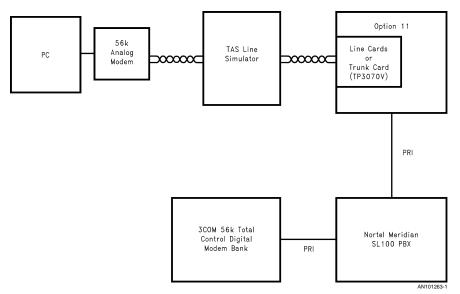


FIGURE 1.

## THE ELEMENTS OF THE SYSTEM

- A PC
- 56K V.90 Analog Modems. Used a 3COM/US Robotics modem and another popular V.90 modem (Modem B)
- A TAS Line Simulator
- A COMBO II-based Trunk Card and an Analog Line Card using a proprietary codec
- A Nortel Meridian SL100 PBX
- A 3COM 56K Total Control Digital Modem Bank with PRI interface

## TEST PROCEDURE

With the Option 11 formatted in Direct-Inward-Dial (DID) mode, we were able to connect the analog modem directly to the Trunk Card. A standard analog phone line was dropped from the Analog Line Card. Using the PC, the analog modem was instructed to seize the trunk or call through the Analog Line Card. The Option 11 then automatically connected the call through the Nortel Meridian SL100 PBX to the digital modem bank. At this time the modems train, negotiating for the highest connection rate. After the connection is complete

COMBO II™ is a trademark of National Semiconductor Corporation

and the user successfully logged on, the modem software can be queried for the connection rate. This data is then recorded.

To measure connection rates over different loop length conditions, the TAS line simulator was placed in between the analog modem and the Option 11. It can be programmed to simulate many lengths and types of telephone wire.

To verify that the connection rate was maintained during data transfers, a large file (12 Meg) was downloaded and the connection rate monitored. The connection rate remained constant for all conditions tested. No degradation was seen for both the Trunk Card and the Analog Line Card.

### DATA

Table 1 shows the average connection rates based on 20 consecutive connections for each setup. Figure 2 plots all of these connections made using the 3COM/US Robotics modem. The 3COM/US Robotics modem performed better than the Modem B, and the Trunk Card performed better than the Analog Line Card. The maximum connection rate was 54,666 bps seen with the 3COM/US Robotics modem and the Trunk Card (COMBO II). The same 3COM/US Robotics modem and the Analog Line Card (Proprietary codec) produced a maximum connection rate of 50,666 bps.

TABLE 1. Average Connection Rate with 0 Loop Length

	Trunk Card (COMBO II)	Analog Linecard
	(COMBO II)	(Proprietary codec)
3COM/US		
Robotics	53,666 bps	50,666 bps
Modem		
Modem B	48,933 bps	46,266 bps

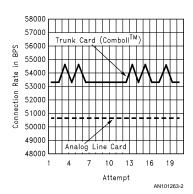


FIGURE 2. Connection Rate with 0 Loop Length (20 Consecutive Connections with US Robotics Modem)

Connection rate data collected using different loop lengths is displayed in *Figures 3, 4*. Data collected using the 3COM/US Robotics modem is in *Figure 3* and data from Modem B is in *Figure 4*. The Trunk Card with the COMBO II performed better than the Analog Line Card for loop lengths in the range tested.

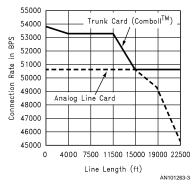


FIGURE 3. Average Connection Rates vs Line Length (US Robotics V.90 Modem, AWG 26)

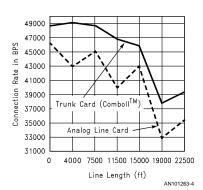


FIGURE 4. Average Connection Rates vs Line Length (V.90 Modem B with AWG 26)

### LIFE SUPPORT POLICY

NATIONAL'S PRODUCTS ARE NOT AUTHORIZED FOR USE AS CRITICAL COMPONENTS IN LIFE SUPPORT DEVICES OR SYSTEMS WITHOUT THE EXPRESS WRITTEN APPROVAL OF THE PRESIDENT AND GENERAL COUNSEL OF NATIONAL SEMICONDUCTOR CORPORATION. As used herein:

**Notes** 

- 1. Life support devices or systems are devices or systems which, (a) are intended for surgical implant into the body, or (b) support or sustain life, and whose failure to perform when properly used in accordance with instructions for use provided in the labeling, can be reasonably expected to result in a significant injury to the user.
- 2. A critical component is any component of a life support device or system whose failure to perform can be reasonably expected to cause the failure of the life support device or system, or to affect its safety or effectiveness.



National Semiconductor Corporation

Tel: 1-800-272-9959 Fax: 1-800-737-7018 Email: support@nsc.com

www.national.com

National Semiconductor

Fax: +49 (0) 1 80-530 85 86 Fax: +49 (0) 1 80-530 85 86
Email: europe.support@nsc.com
Deutsch Tel: +49 (0) 1 80-530 85 85
English Tel: +49 (0) 1 80-532 78 32
Français Tel: +49 (0) 1 80-532 93 58
Italiano Tel: +49 (0) 1 80-534 16 80 National Semiconductor Asia Pacific Customer Response Group Tel: 65-2544466 Fax: 65-2504466 Email: sea.support@nsc.com

National Semiconductor Japan Ltd. Tel: 81-3-5639-7560 Fax: 81-3-5639-7507

TP3070 COMBO II Performance with V.90 56K Modems

### IMPORTANT NOTICE

Texas Instruments Incorporated and its subsidiaries (TI) reserve the right to make corrections, modifications, enhancements, improvements, and other changes to its products and services at any time and to discontinue any product or service without notice. Customers should obtain the latest relevant information before placing orders and should verify that such information is current and complete. All products are sold subject to TI's terms and conditions of sale supplied at the time of order acknowledgment.

TI warrants performance of its hardware products to the specifications applicable at the time of sale in accordance with TI's standard warranty. Testing and other quality control techniques are used to the extent TI deems necessary to support this warranty. Except where mandated by government requirements, testing of all parameters of each product is not necessarily performed.

TI assumes no liability for applications assistance or customer product design. Customers are responsible for their products and applications using TI components. To minimize the risks associated with customer products and applications, customers should provide adequate design and operating safeguards.

TI does not warrant or represent that any license, either express or implied, is granted under any TI patent right, copyright, mask work right, or other TI intellectual property right relating to any combination, machine, or process in which TI products or services are used. Information published by TI regarding third-party products or services does not constitute a license from TI to use such products or services or a warranty or endorsement thereof. Use of such information may require a license from a third party under the patents or other intellectual property of the third party, or a license from TI under the patents or other intellectual property of TI.

Reproduction of TI information in TI data books or data sheets is permissible only if reproduction is without alteration and is accompanied by all associated warranties, conditions, limitations, and notices. Reproduction of this information with alteration is an unfair and deceptive business practice. TI is not responsible or liable for such altered documentation. Information of third parties may be subject to additional restrictions.

Resale of TI products or services with statements different from or beyond the parameters stated by TI for that product or service voids all express and any implied warranties for the associated TI product or service and is an unfair and deceptive business practice. TI is not responsible or liable for any such statements.

TI products are not authorized for use in safety-critical applications (such as life support) where a failure of the TI product would reasonably be expected to cause severe personal injury or death, unless officers of the parties have executed an agreement specifically governing such use. Buyers represent that they have all necessary expertise in the safety and regulatory ramifications of their applications, and acknowledge and agree that they are solely responsible for all legal, regulatory and safety-related requirements concerning their products and any use of TI products in such safety-critical applications, notwithstanding any applications-related information or support that may be provided by TI. Further, Buyers must fully indemnify TI and its representatives against any damages arising out of the use of TI products in such safety-critical applications.

TI products are neither designed nor intended for use in military/aerospace applications or environments unless the TI products are specifically designated by TI as military-grade or "enhanced plastic." Only products designated by TI as military-grade meet military specifications. Buyers acknowledge and agree that any such use of TI products which TI has not designated as military-grade is solely at the Buyer's risk, and that they are solely responsible for compliance with all legal and regulatory requirements in connection with such use.

TI products are neither designed nor intended for use in automotive applications or environments unless the specific TI products are designated by TI as compliant with ISO/TS 16949 requirements. Buyers acknowledge and agree that, if they use any non-designated products in automotive applications, TI will not be responsible for any failure to meet such requirements.

Following are URLs where you can obtain information on other Texas Instruments products and application solutions:

# Products Applications

Audio www.ti.com/audio Communications and Telecom www.ti.com/communications **Amplifiers** amplifier.ti.com Computers and Peripherals www.ti.com/computers dataconverter.ti.com Consumer Electronics www.ti.com/consumer-apps **Data Converters DLP® Products** www.dlp.com **Energy and Lighting** www.ti.com/energy DSP dsp.ti.com Industrial www.ti.com/industrial Clocks and Timers www.ti.com/clocks Medical www.ti.com/medical Interface interface.ti.com Security www.ti.com/security

Logic Space, Avionics and Defense <u>www.ti.com/space-avionics-defense</u>

Power Mgmt power.ti.com Transportation and Automotive www.ti.com/automotive
Microcontrollers microcontroller.ti.com Video and Imaging www.ti.com/video

RFID <u>www.ti-rfid.com</u>
OMAP Mobile Processors www.ti.com/omap

Wireless Connectivity www.ti.com/wirelessconnectivity

TI E2E Community Home Page <u>e2e.ti.com</u>